

The Chinese University of Hong Kong



A Survey on Gambling Behaviours: Will you become a gambler?

Prof. Leo Sin Yat-min Prof. Stella So Lai-man Dr. Susanna Kwok Department of Marketing The Chinese University of Hong Kong

	Betting Turne	over (\$million)	
	2005/06	2004/05	
Horse racing	600.5	626.6	
Football betting	312.7	267.3	
Mark Six	62.9	66.0	
Source: The Hong Kong Jo	akay Club (2006)		2

• In the first half of 2006, the three casino companies in Macau have the betting turnover of 25 billion and 11 million (increased by 10% from 2005)

2006 World Cup

- The world's total betting turnover is around 700 billion
- Hong Kong's betting turnover is estimated to be 12 billion (legal and illegal)

Content

- Research Objectives
- Methodology
- Research Findings
 - (1) Respondent profiles
 - (2) Who are gamblers?
 - (3) The most popular gambling activities(4) World Cup and football betting
 - (5) Factors that causing gambling behaviours
 - (6) Gamblers classification: types of gamblers
 - (7) Student gamblers
 - (8) The impacts of gambling
- Abstract
- Suggestions

Research Objectives

- 1. To investigate the trend of gambling behaviours in Hong Kong
- 2. To examine gamblers characteristics and attitudes
- 3. To investigate factors that attract people to gamble
- 4. To analyze the negative impacts of gambling
- 5. To suggest preventive and counseling strategies

Methodology

- 1. Target respondents
- 2. Data collection method : A structured
- 3. Sampling method
- 4. Survey locations
- 5. No. of respondents
- questionnaire : Quota Sample
- : HK Island, Kowloon and New Territories
- : 500

: HK residents





Respor	Respondents' Profile: Sex			
Sex (n = 500) Sex No. % Male 253 50.6 Female 247 49.4				
			10	

Respondents' Profile: Age Age (n = 500)			
Age	No.	%	
12 – 14	25	5.0	
15 – 24	86	17.2	
25 – 34	99	19.8	
35 – 44	125	25.0	
45 – 54	99	19.8	
55 – 64	45	9.0	
65 – 70	21	4.2	
			11

Respondents' Profile: Personal Monthly Income Personal Monthly Income (n = 500)		
Personal Monthly Income (HK\$) 1,000 or below 1,001 – 3,000 3,001 – 10,000 10,001 – 20,000 20,001 – 40,000	<u>No.</u> 177 43 106 101 57	% 35.4 8.6 21.2 20.2 11.4
40,000 or above	16	3.2 12

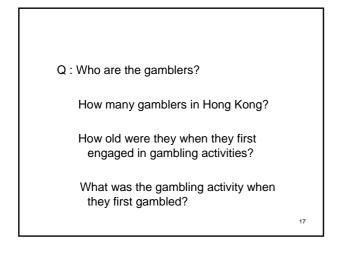
Respondents' Profile: Family N	Monthly I	ncom	е
Family Monthly Income	(n = 500)		
Family Monthly Income (HK\$)	No.	%	
5,000 or below	29	5.8	
5,001 - 10,000	53	10.6	
10,001 - 15,000	81	16.2	
15,001 – 20,000	71	14.2	
20,001 - 30,000	95	19.0	
30,001 - 40,000	57	11.4	
40,001 - 50,000	51	10.2	
50,001 - 60,000	27	5.4	
60,001 - 70,000	13	2.6	
70,001 - 80,000	4	0.8	
Above 80,000	17	3.4	13
Refuse to answer	2	0.4	13

Respondents' profile: Education Level		
Education Level (n = 5	500)	
Education Level	<u>No.</u>	<u>%</u>
Primary or below	48	9.6
Secondary school (non-graduates)	96	19.2
Secondary school (graduates)	195	39.0
University graduates	59	11.8
University or above	102	20.4
		14

Respondents' profile: Occupation

Occupation (r	n = 500)	
Occupation	No.	%
Students	105	21.0
House wives	72	14.4
Clerical staff	48	9.6
Self-employed Businessmen	45	9.0
Retired	43	8.6
Professionals	41	8.2
Workmen	21	4.2
Management Executives	16	3.2
Civil Servants	12	2.4
Teachers	11	2.2
Others	86	17.2 ₁₅





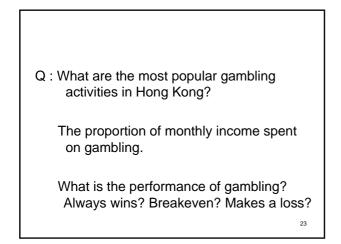


Gamblers vs. Non-gamblers				
(n =	(n = 500)			
Gamblers Non-Gamblers	<u>No.</u> 349 151	<u>%</u> 69.8 30.2		
		19		

How old were you when yo gambling activities? (n =		n
	<u>%</u>	
12 yrs old or below	7.4	
13 – 20 yrs old	46.4	
21 – 30 yrs old	33.3	
31 – 40 yrs old	8.6	
41 yrs old or above	4.3	
-		20

What was the gambling ad gambled? (n = 349)	ctivity when you first	
	<u>%</u>	
Mark Six	53.6	
Casino	18.3	
Horse racing	16.3	
Mahjong club	4.9	
Football betting	4.0	
Casino cruise	2.3	
Online casino	0.6	
		2





Last year, have you enga following activities with		
Mark Six Horse racing Football betting Casino Mahjong club Casino cruise Online casino	<u>No.</u> 273 97 97 34 17 10 5	% 78.2 27.8 27.8 9.7 4.9 2.9 1.4
		24

On average, how many t Mark Six? (n = 273)	imes you have bet in
	<u>%</u>
1 – 2 times	61.9
3 – 4 times	16.8
5 – 6 times	3.7
7 – 8 times	3.7
More than 8 times	13.9
	25

On average, how much you have bet in Mark Six each time? (n = 273)		1
	<u>%</u>	
HK\$ 20 or below	69.5	
HK\$ 21 – 50	19.0	
HK\$ 51 – 100	8.0	
HK\$ 101 – 200	1.5	
HK\$ 201 – 400	0.4	
HK\$ 401 – 1,000	0.8	
HK\$ 1,000 or above	0.8	26

On average, how many h have engaged in each	• • • •	u On aver each r
1 – 2 days 3 – 4 days 5 – 6 days 7 – 8 days More than 8 days	 <u>%</u> 40.2 22.7 6.2 10.3 20.6 	л л л л л л л л л л л л л л л л л л л

On average, how much yo each race? (n = 97)	ou have bet in	
	<u>%</u>	
HK\$100 or below	56.8	
HK\$101 – 500	36.0	
HK\$501 – 1,000	4.2	
HK\$1,001 – 5,000	2.0	
HK\$5,001 or above	1.0	
		28

On average, how many tim football betting each mon	2
	<u>%</u>
1 – 5 times	86.6
6 – 10 times	7.2
11 – 20 times	5.2
More than 21 times	1.0
	29

On average, how much you each match? (n = 97)	u have bet in	
	<u>%</u>	
HK\$100 or below	70.1	
HK\$101 – 500	24.7	
HK\$501 – 1,000	2.1	
HK\$1,001 – 5,000	2.1	
HK\$5,001 or above	1.0	
		30

In the past 3 months, how man been to casinos? (n = 34)	ny times you have
	<u>%</u>
1 – 2 times	82.4
3 – 4 times	8.8
More than 8 times	8.8
	31

In the past 3 months, how main been to Mahjong clubs? (n =		have
	<u>%</u>	
1 – 2 times	82.4	
3 – 4 times	5.9	
5 – 6 times	5.9	
More than 7 times	5.8	
		32

٦

In the past 3 months, how many times you have been to casino cruise? (n = 10) $\frac{\frac{\%}{1-2}}{1-2 \text{ times}} \qquad 70.0$ $3-4 \text{ times} \qquad 30.0$

In the past 3 months, how many times you have bet online? (n = 5)	/e
<u>%</u>	
1 – 2 times 60.0	
3 – 4 times 40.0	
	34

On average, how much ye (n = 5)	ou have bet online?
HK\$100 or below	<u>%</u> 80.0
HK\$101 or above	20.0
	35

What is your gamblir for last year? (n = 3	• •	
	<u>%</u>	
Always win	8.0	
Breakeven	20.8	
Make a loss	71.2	
		36

What is the proportion of y have spent on gambling?		ome you
	<u>%</u>	
75 – 100%	1.3	
50 – 74%	1.3	
25 – 49%	2.9	
11 – 24%	4.8	
6 – 10%	6.4	
5% or below	83.3	37



Q : How many Hong Kong people involved in the football betting during the 2006 World Cup?Did the World Cup fever encourage nongamblers participate in football betting?

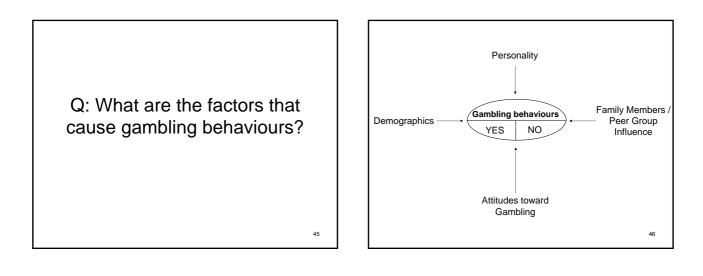
Have you bet in this y football games? (n		
Yes No	<u>%</u> 19.2 80.8	
		40

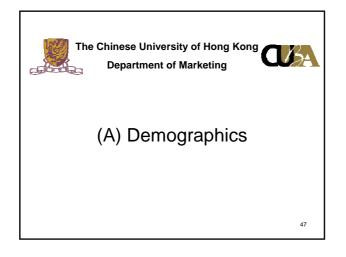
Is this your first time (n = 96)	in football betting?
Yes	<u>%</u> 36.5
No	63.5
	41

During this year's World Cup how many matches you ha	•
1 – 5 matches	52.1
6 – 10 matches	24.0
11 – 20 matches	11.5
21 – 30 matches	7.3
31 – 63 matches	4.1
Every matches	1.0
	42
6 – 10 matches 11 – 20 matches 21 – 30 matches 31 – 63 matches	52.1 24.0 11.5 7.3 4.1

During this year's World Cup how much you have bet in	•
	<u>%</u>
HK\$500 or below	61.5
HK\$501 – 1,000	16.5
HK\$1,001 – 2,000	6.3
HK\$2,001 – 5,000	11.5
HK\$100,001 or above	4.2
	43





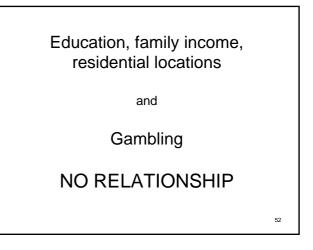


	n = 500	
<u>Sex</u>	<u>Gambler</u>	Non-gambler
Male	82.2%	17.8%
Female	57.1%	42.9%
Ν	/lale > Fema	le
		48

	n = 500	
Marital Status	<u>Gambler</u>	Non-gambler
Married	78.2%	21.8%
Single	60.0%	40.0%
Ma	arried > Sing	gle
		49

n = 500)	
Personal Monthly Income (HK\$)	Gambler	<u>Non-</u> gambler
40,000 or above	68.7%	31.3%
20,001 - 40,000	82.4%	17.6%
10,001 - 20,000	88.1%	11.9%
3,001 – 10,000	79.2%	20.8%
1,001 - 3,000	48.8%	51.2%
1,000 or below	26.7%	73.3%
		50

	n = 500	
Occupation	<u>Gambler</u>	Non-gambler
Retired	86.0%	14.0%
Employed	84.7%	15.3%
House wife	72.2%	27.8%
Teacher	63.6%	36.4%
Student	31.4%	68.6%
		51





Personality (n = 500)
1. Influenced by peers (I value peer acceptance) Gambler < Non-gambler
2. Believe fate can be controlled (I can control fate) Gambler>Non-gambler
3. Materialistic (I like the life of rich people) Gambler>Non-gambler
54

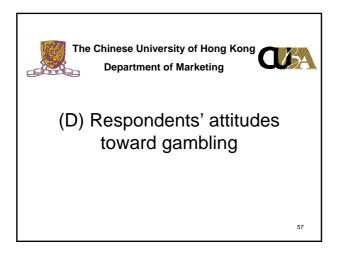


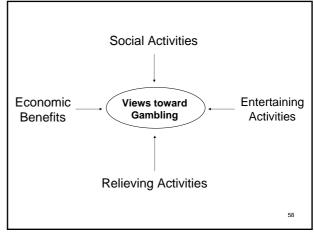
If family members / peers are gamblers, will this influence gambling behaviours?

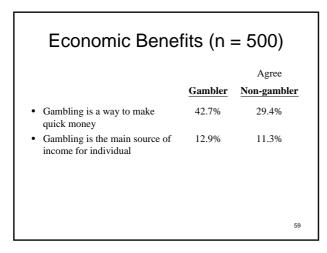
The importance is ranked as

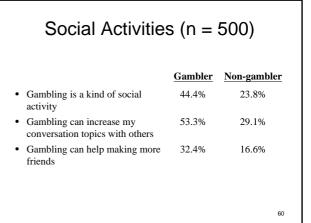
• Boyfriends / girlfriends (the most important)

- Husbands / wives
- Colleagues
- Brothers / sisters
- Friends



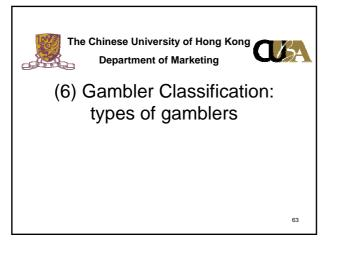






Entertaining Activities ($n = 500$)		
	<u>Gambler</u>	Non-gambler
• Gambling is a kind of entertaining activity	75.9%	57.6%
• Gambling is a kind of exciting activity	72.5%	58.9%
		61

Relaxation ($n = 500$)		
	<u>Gambler</u>	Non-gambler
Gambling help relieving pressure	35.8%	19.2%
Gambling can help relieving bored and miserable life	46.7%	23.2%
• Gambling can help killing time	61.6%	35.1%
		62



Q: What are the types of gamblers? What are their characteristics?	
	64

	Type one: Hedonic seekers (12.1%)	Type two: Social seekers (75.6%)	Type three: Material and money seekers (12.4%)
Views toward gambling (Agree)	Gambling is a kind of entertaining and exciting activity, gambling can help relieving pressure and killing time	Gambling is a kind of social activity and is a way to make more friends	Gambling is a way to make quick money
Sex	More female	More male	More male
Occupation	House wives, students, retired	Civil servants, clerical staff, workers	Management executives, clerical staff, workers
Personal income	Lower	Medium to high	Medium
Residential areas	Hong Kong Island	Kowloon, New Territories	Kowloon, New Territories 65



Students (n = 105)		
Gambler Non-gambler	<u>%</u> 31.4 68.6	
		67

Г

Student gamblers (n = 33)		
Education Level	<u>%</u>	
Form 5 or below	27.3	
Form 6 to Form 7	15.2	
Undergraduates	21.2	
University graduates or above	36.4	
		68

Student gamblers (n = 33	3)	
What was the first gamblin in?	ng activity you er	ngaged
Mark Six Football betting Horse racing Casino cruise	<u>%</u> 42.4 24.2 6.1 3.0	
		69

Student gamblers (n = 33)
Know someone who have engaged in gambling
Friends (69.7%)
Classmates (63.6%)
Parents (54.5%)
Brothers / Sisters (36.4%)
Grandparents (24.2%)
Boyfriends / girlfriends (21.2%)

Γ

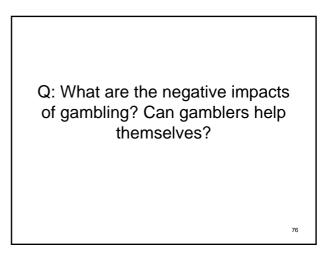
Student gamblers	(n = 33)
Have you bet in thi football games?	s year's World Cup
	<u>%</u>
Yes	36.4
No	63.6
	71

Student gamblers (n	n = 33)	
Is this your first tin	ne in football betting? %	
Yes	21.2	
No	78.8	
		_
		72

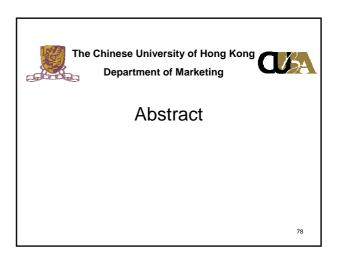
Student gamblers (n = 33)	
During this year's World Cup football betting, how many matches you have made a bet?	
	%
None	63.6
1 – 10 matches	21.2
11 – 20 matches	9.1
More than 21 matches	6.0
	73

Student gamblers (n = 33)		
During this year's World Cup much you have bet in total?	_	how
None	<u>%</u> 63.6	
HK\$500 or below	18.2	
HK\$501 – 1000	9.1	
HK\$2001 – 5000	6.1	
HK\$10,001 – 50,000	3.0	
		74





(n = 349)	
Will continue gamble even after making a	<u>Agree</u> 20.0%
loss in order to recover the loss Have tried to reduce or quit gambling but not successful 	13.7%
 Always think of gambling 	11.7%
 Betting amount is growing 	8.6%
 Have tried to reduce or quit gambling, but felt frustrated and unrest 	5.2%
	77



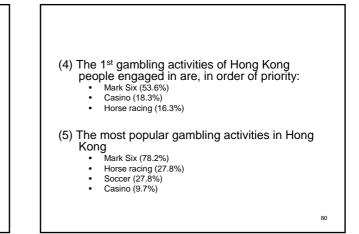
Abstract :

- (1) Around 70% Hong Kong People have engaged in different gambling activities
- (2) Gamblers are getting younger, 53.8% gamblers are in the age bracket of 20 years old or below
- (3) Around 7% gamblers started gambling at the age of 12 or below

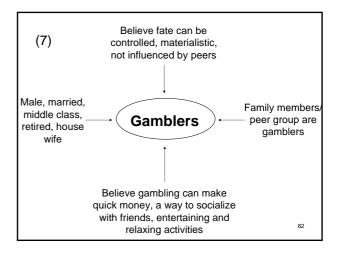
79

81

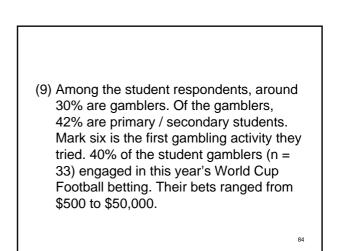
83



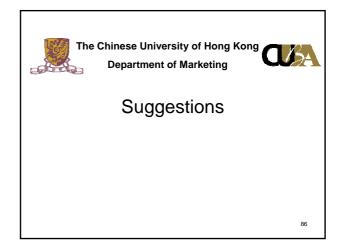
(6) Around 20% Hong Kong people have engaged in the 2006 World Cup football betting, of which 40% mentioned that it's their first time engage in football betting. From those engaged in football betting, 15.7% spent \$2,000 or above on betting, 4.5% spent \$10,000 or above on betting.



 (8) Gamblers can be classified into 3 categories: (a) hedonic seekers, (b) social life seekers, (c) material and money seekers



(10) Gambling leads to the following impacts: Addicted to gambling and helpless Betting amount is increasing Psychological damages



(1) Government

- a) Promotion: to deliver anti-gambling messages
- b) Education: to further encourage schools in organizing anti-gambling activities for students
- c) Reinforce anti-gambling laws: to enforce the law to stop youth (under 18) entering Jockey Club's off-course betting branches
- d) Strategic alliance: sponsor and support the anti-gambling organizations (e.g. Caritas A G Counseling Centre, Gamblers Recovery Centre)

(2) School

- a) Education: to deliver anti-gambling and the right financial management messages
- b) Care and concern: teachers and school social workers should pay more attention to students to prevent them from engaging in gambling activities

(3) Family

- a) Parents / Senior members in the family should be well behave and stay away from gambling activities to act as role model
- b) Pay attention to the friends of their children
- c) Family members should try to help each others to quit gambling

89

85

87

(4) Individual

- a) Should be aware of the destructive impact of gambling on oneself and family
- b) For youth, they should carefully select friends and stay away from the gamblers
- c) For retired and housewives, they should broaden their social circles, participate in various activities, which can help them to stay away from gambling temptation
- d) Have a positive value of life: Money is not everything

90