
Photo Voice Photo Photo Photo For collaborative action research in teacher education

Presented by:

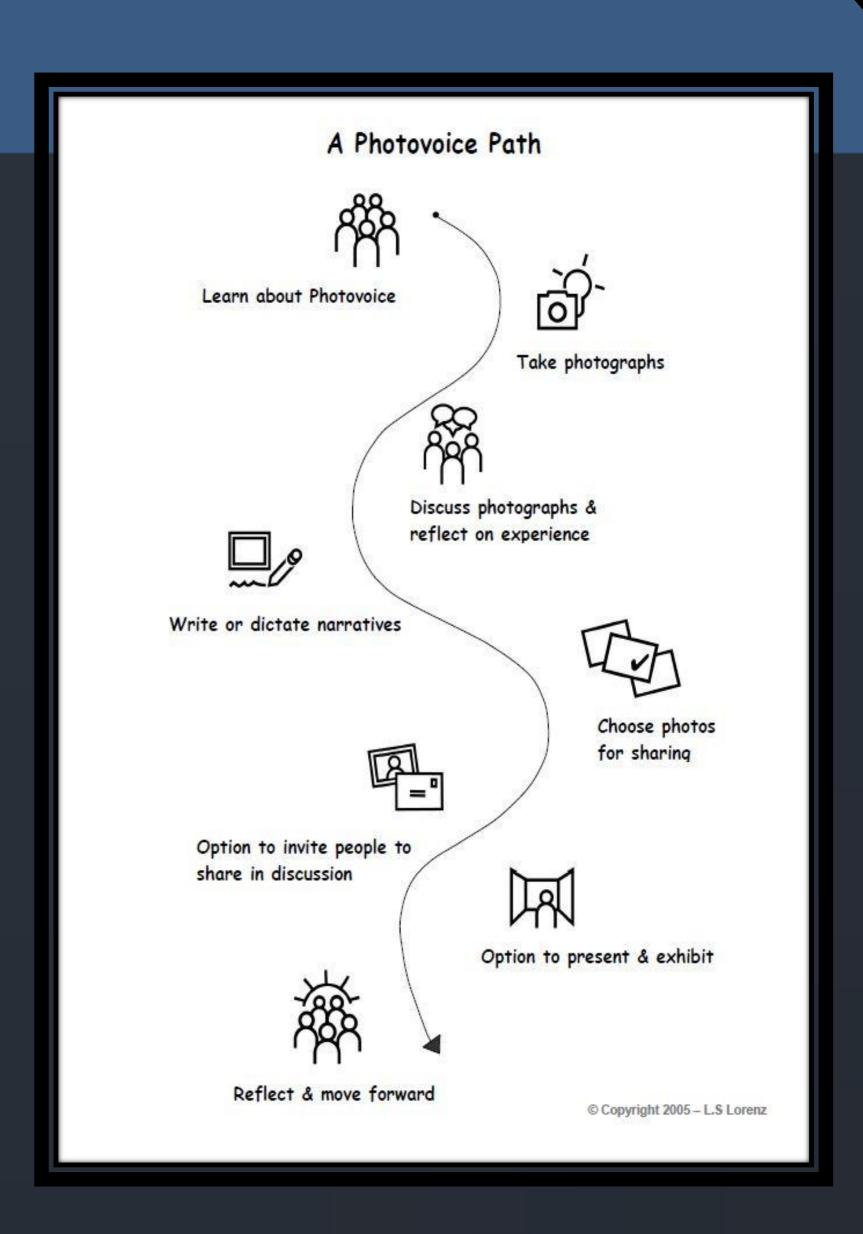
Wai-Yan Sally Wan, Howard Hoi-Wik Yu, Sein-Yue Elim Hui, Angela Wai-Man Lam, Carson Ki-Wing Chu, Koon-Leung Ho, Chun-Kit Ken Fung & Ho-Hei Angus Cheng Faculty of Education, CUHK

Corresponding email: sallywywan@cuhk.edu.hk

What is PhotoVoice?

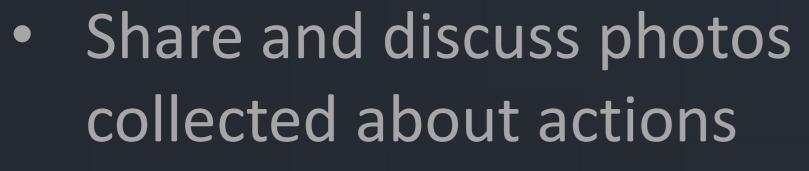


... as a powerful tool in serving as a bridge between teacher educators and student teachers in creating and documenting their reflective dialogues in their learning experiences in teacher education

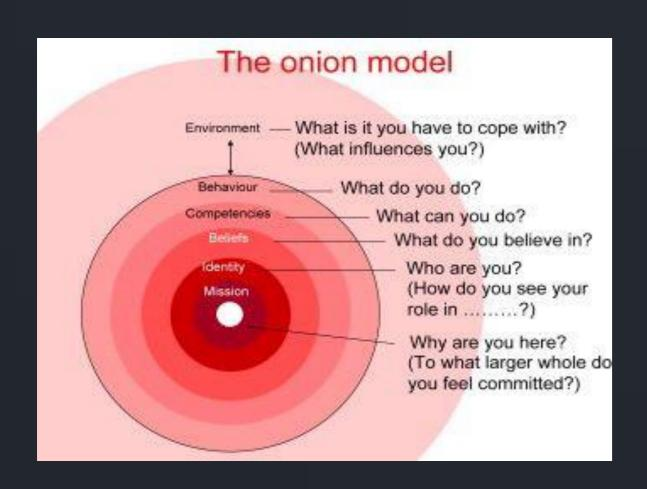


Our collaborative action research ...

Step 5




 Core reflection upon the learnings during the PhotoVoice processes



Step 4

 Take photos of evidence of personal "action"



Step 3

• Generate personal "action" plan



Step 1

Discover educational issues
 / concerns in the
 surroundings and take
 photos that are posted
 with 1-2 lines of captions
 on the Facebook Closed
 Group



Discuss photos collected and reflect upon experiences



